

TRUST IN QUALITY



EUROPEAN STYLE

Our range of stunning Inox Glazed doors combine the high-performance of GRP composite materials with beautiful aesthetics to give a truly contemporary look to any entranceway.

PERFORMANCE

Manufactured using a 44mm Composite door slab combining 2mm GRP outerface, LVL and timber sub-frame and CFC Polyurethane core, our doors are guaranteed not to warp, twist or shrink and come with a 10 year warranty. Composite doors also offer the highest level of thermal efficiency and intruder resistance on the market today

STYLE

Our Inox Doors use finely grained 304 grade stainless steel glazing frames which as well as adding a distinctive European flair are guaranteed to keep their high shine and stunning looks for years to come. These Inox frames can be combined with a selection of beautiful, modern decorative glass options which complement the door style. All our glass options are encapsulated in a triple glazed unit which as well as giving industry leading thermal efficiency are also easy to clean. We offer a range of different glazing styles with our lnox Glazing system, from the simplicity of the Bern, to the sweeping style of the Barcelona, with many in between.

All our doors are available in a range of 5 standard colours and a premium range of a 13 further options where we can also supply matching coloured frames if needed (see page 20-21 for colour choices).

BRITISH CRAFTSMANSHIP









BERN







PARIS I BIARRITZ

BERLIN







BARCELONA



NICE DOOR SHOWN IN TWLIGHT WITH BLUE TAHOE GLASS OPTION

GLAZING CONFIGURATIONS

5

Option A	ļ	Option B	1	0p
	l			
	2			

The Nice door offers a Mediterranean style with four decorative lites that allow the light to stream in without compromising on your privacy.








MUNICH



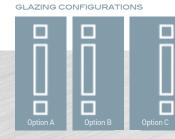
With its large single centre lite drawing the eye, the Munich achieves a bold yet graceful design.








The Lyon provides a stunning mix of two smaller lites delicately 'bookending' a larger central lite to optimise light penetration whilst maintaining style.



9




PARIS | BIARRITZ



BIARRITZ DOOR SHOWN IN A BESPOKE ORDER TWO-TONE BLUE WITH BLUE FUEGO GLASS OPTION

GLAZING CONFIGURATIONS



11





Understated and classy, it's easy to see why the Bern is our most popular option.







BERLIN DOOR SHOWN IN STORMY SEAS WITH ABSTRACT GLASS OPTION

GLAZING CONFIGURATIONS

	A NAME	
Option A	5	Option B

With its	striking	style	and	stunni	ng	rang	е
of glass	options	, the E	Berli	n door	has	s it a	ll.



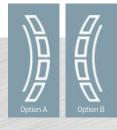
15

BARCELONA



BARCELONA DOOR SHOWN IN VERY BERRY WITH PURPLE CIELO GLASS OPTION

GLAZING CONFIGURATIONS



The sweeping grace of the Barcelona design oozes class and sophistication and is proving to be one of our most popular options.







PRAGUE





DOOR COLOUR OPTIONS

If you are wanting an understated and neutral grey/black or are looking to let people know that your home is the place to be, with a bright hue that showcases its unique personality, we have the colour to bring the best out of your door.



STANDARD COLOURS

Range only available with white frames.





RED





BLACK



WHITE

PREMIUM COLOURS USING DOORCOLOUR™

Available with matching frame colour.





SLATE



ANTHRACITE

Our range of glass options have been designed to complement the door styles and use a variety of manufacturing techniques which are encapsulated inside a triple glazed insulated glass unit. With the following glass designs, it is possible to change colours to complement the door colour you have chosen:

DOOR COLOUR	ASPEN	CIELO	ENCANTO	FUEGO	LINDEZA
Standard Red Bolero Diablo Florida	Ó				
Standard Green Emerald Stormy Seas	6		Ħ		
HORE Standard Blue Twilight Azure California	6		H		
HARD Very Berry Mulberry	6				
Standard Black Anthracite State Shadow	6		E		







World Group Kingdom House, Brunel Way Durranhill Industrial Estate Carlisle, CA1 3NQ

England: 01228 599777 Scotland: 01387 249777 www.world-group.co.uk mail@world-group.co.uk